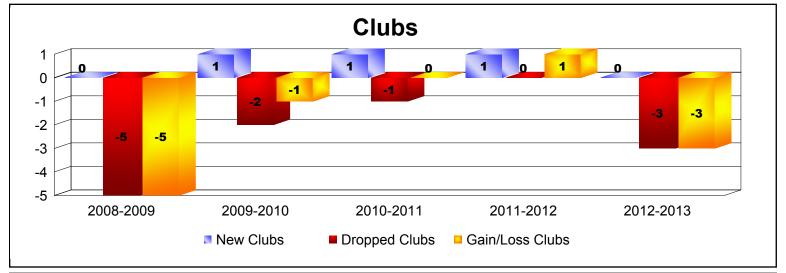
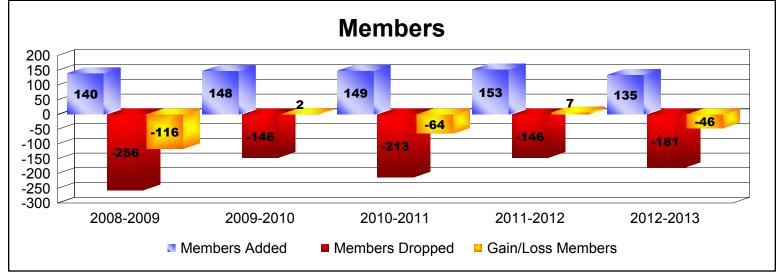
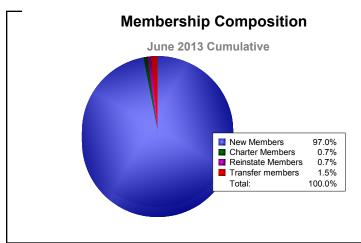
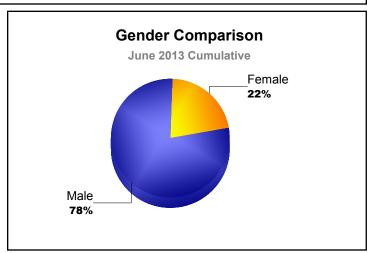
District 26 M4 As of June 2013 Cumulative

Year	New Clubs	Dropped Clubs	Gain/ Loss Clubs	New Members	Charter Members	Reinstate Members	Transfer Members	Total Member Added	Total Members Dropped	Gain/ Loss Members
2008-2009	0	-5	-5	122	0	8	10	140	-256	-116
2009-2010	1	-2	-1	101	30	5	12	148	-146	2
2010-2011	1	-1	0	94	44	10	1	149	-213	-64
2011-2012	1	0	1	123	21	6	3	153	-146	7
2012-2013	0	-3	-3	131	1	1	2	135	-181	-46
Average	1	-2	-2	114	19	6	6	145	-188	-43









MBR0065 Page 1 of 1 9/12/2013 11:18:41AM